OKetan	Netan Kinatan Floatnaniaa Tashualanu Ca 14d	Doc. No	KST-CD15
OKstar Innovative Power Solutions	Kinstar Electronics Technology Co., Ltd.	REV A/0	A/0
Battery Model	KST-CDD4500H-4500mAh-1.2V	Page	Page 1 of 5

Product Specification

Item Name	Nickel-cadmium Battery	
Battery Model	KST-CDD4500H-4500mAh-1.2V	
Document Number	KST-CD15	
Document Revision	A/0	

Make by	Checked by	Approved
MengChen	YongShuo Liu	ZhiBiao Lu
2016-10-15	2016-10-16	2016-10-16

	Company Chop	Signature & Date
Customer Confirmation		
	Company Name:	

KINSTAR ELECTRONICS TECHNOLOGY CO., LTD.

WWW.KINSTARENERGY.COM EMAIL: ADMIN@KINSTARENERGY.COM

Kinstar | www.kinstarenergy.com | Tel 0086-769-89809493 | Fax 0086-769-89809493

OVerton		Doc. No	KST-CD15
OKSTAP Innovative Power Solutions	Kinstar Electronics Technology Co., Ltd.	REV A/0	
Battery Model	KST-CDD4500H-4500mAh-1.2V	Page	Page 2 of 5

1. Scope

This product specification describes the product performance indicators of Ni-Cd battery produced by Kinstar Electronics Technology Co., Ltd.

2. Product type and model number

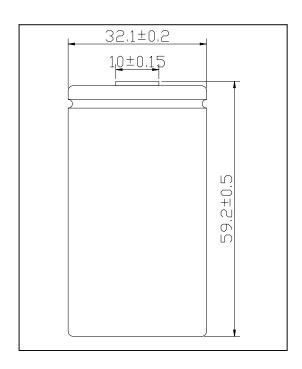
2.1 Product type

Ni-Cd Battery (Nickel-cadmium)

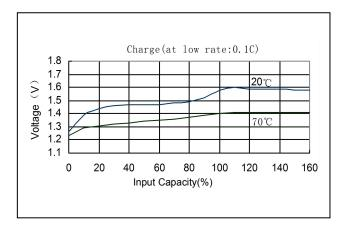
2.2 Model number

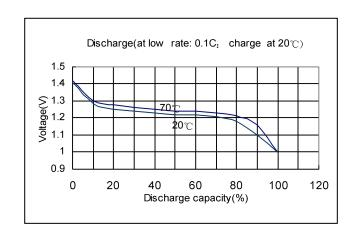
KST-CDD4500H-4500mAh-1.2V

3. Specifications



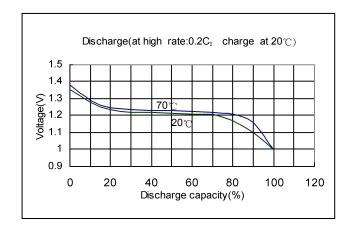
Nominal Capacity 4500 mAh			4500 mAh
Nominal	Voltage		1.2 V
		Trickle	225mA
Charge of	current	Standard	450mA
		Quick	900mA
	Charge time		48 Hrs
Charge			14~16 Hrs
		Quick	6.5 Hrs
	Chargo	Standard	0℃~70℃
Ambient	Charge	Quick	10℃~70℃
Temperature	Γ	Discharge	-20℃~70℃
	Storage		-20℃~70℃
Internal Impedance(m Ω)			Marcas
(L	Jpon fully cl	harge)	Max≤15
	Weight	:	124g

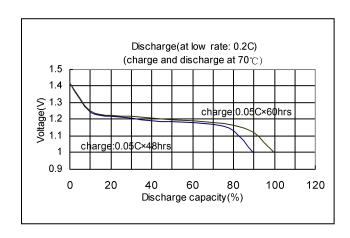


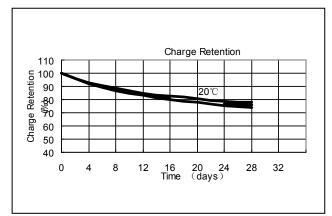


Kinstar | www.kinstarenergy.com | Tel 0086-769-89809493 | Fax 0086-769-89809493









4. Data of stack up batteries

All data involves voltage and weight to stack-up battery are equal to the value of unit cell times the number of unit cell which consisted in the stack-up batteries

Example: Stack-up battery consisting three unit cells

Nominal voltage of unit cell=1.2V

Nominal voltage of stack-up batteries=1.2V×3=3.6V

5. Ratings

Description	Unit	Specification	Conditions	
Nominal Voltage	V/Cell	1.2		
Nominal Capacity	mAh	4500	Standard Charge/Discharge	
Standard Charge	mA	450(0.1C)	T1= 0~70℃(see Note1)	
Standard Charge	Hour	14~16	11-0-70 C(See Note1)	
	mA	900(0.2C)	-ΔV=0-5mV/Cell or Timer Cutoff=120 % nominal	
Quick Charge	hour	6.5 approx. (see Note 2)	capacity or Temp.Cutoff=55℃, T1= 10~70℃	

Kinstar | www.kinstarenergy.com | Tel 0086-769-89809493 | Fax 0086-769-89809493

∆ Ketan	Kinatas Electronico Technologo Co. 14d	REV A/0	KST-CD15
OKSTAP Innovative Power Solutions	Kinstar Electronics Technology Co., Ltd.		A/0
Battery Model	KST-CDD4500H-4500mAh-1.2V	Page	Page 4 of 5

Trickle Charge	mA	0.03C ~ 0.05C	T1= 0~70°C
Standard discharge	mA	900(0.2C)	T2= -20~70℃ Humidity: Max.85%
Discharge Cut-off Voltage	V/Cell	1.0	
Storage Temperature	$^{\circ}$ C	-20~70	Discharged state; Humidity; Max.85%
Typical Weight	Gram	124	unit cell

6. Performance

Unless otherwise stated, tests should be done within one month of delivery under the following conditions:

Ambient Temperature, T: $20\pm5\,^{\circ}$ C Relative Humidity: $65\pm20\%$

Notes: Standard Charge/Discharge Conditions:

Charge: 450mA(0.1C)×14 hours Discharge: 900mA(0.2C) to 1.0V/Cell

Test	Unit	Specification Conditions		Remarks
Capacity	mAh			up to 3 cycles are allowed
Open Circuit Voltage(OCV)	V/ Cell	≥1.25	Within 1 hour after standard Charge	
Internal Impedance	mΩ/ Cell	≤15	Upon fully charge(IKHz)	
High Rate Discharge(1200mA)	minute	≥205	Standard Charge, I hour rest Before discharge by 1200mA to 1.0V/cell	up to 3 cycles are allowed
Charge Retention	mAh	≥70%	Standard Charge, Storage: 28 days, Standard Discharge	
IEC Cycle Life	Cycle	≥150	IEC61951-1(2003) 7.4.1.1	(see Note 3)
IEC Permanent Charge Test		Specified at Note 4	IEC61951-1(2003)7.4.2.3	(see Note 4)
Leakage		No leakage nor deformation	Fully charged at 900mA(0.2C) For 6 hrs Stand for 14 days	
Vibration Resistance		Change of voltage should be under 0.02V/ Cell, Change of impedance should be under 5 mΩ/ Cell	Charge the cell 0.1C 14hrs,then leave for 24hrs,check Cell before/after vibration, Amplitude 1.5mm Vibration 3000 CPM Any direction for 60mins.	
Impact Resistance		Change of voltage should be under 0.02V/Cell Change of impedance should be under 5 mΩ/Cell	Charge the cell 0.1C 14hrs Then leave for 24hrs,check bat-before/after dropped, Height 50cm Wooden board(thickness 30mm) Direction not specified, 3 times.	

7. Configuration, Dimensions and Markings

Please refer to the attached drawing.

OKSTAP Innovative Power Solutions	Kington Flootnonico Tooknolom, Co., Ltd.	REV A/0	KST-CD15
	Kinstar Electronics Technology Co., Ltd.		A/0
Battery Model	KST-CDD4500H-4500mAh-1.2V	Page	Page 5 of 5

8. External appearance

The cell/battery shall be free from cracks, scars, breakage, rust, discoloration, leakage nor deformation.

9. Warranty

One year limited warranty against workmanship and material defects.

10. Caution

- (1) Reverse charging is not acceptable.
- (2) Charge before use. The cells/batteries are delivered in an uncharged state.
- (3) Do not charge/discharge with more than our specified current.
- (4) Do not short circuit the cell/battery Permanent damage to the cell/battery may result.
- (5) Do not incinerate or mutilate the cell/battery.
- (6) Do not solder directly to the cell/battery.
- (7) The life expectancy may be reduced if the cell/battery is subjected adverse conditions like: extreme temperature, deep cycling, excessive overcharge/ over-discharge.
- (8) Store the cell/battery uncharged in a cool dry place. Always discharge batteries before bulk storage or shipment.

11. Notes

- (1) T₁: Ambient Temperature.
- (2) Approximate charge time from discharged state, for reference only.
- (3) IEC61951-1(2003) 7.4.1.1 Cycle Life:

Cycle No.	Charge	Rest	Discharge
1	0.1C×16h	None	0.25C×2h20min
2-48	0.25C×3h, 10min	None	0.25×2h20min
49	0.25C×3h, 10min	None	0.25C to 1.0V/ cell
50	0.1C×16h	1-4h	0.2C to 1.0V/ cell

Cycles 1 to so shall be repeated until the discharge duration on any 50th Cycle becomes less than 3h.

(4)IEC61951-1(2003)7.4.2.3 Cycle Life:

Cycle No	Ambient temperature	Charge	Discharge	Minimum discharge duration
	temperature			
1		0.05C for 48h	0.2C to 1.0V	No requirement
2	+40℃+/-2℃	0.05C for 24h	0.2C to 1.0V	3h, 45min
3		0.05C for 24h	0.2C to 1.0V	3h, 45min
4		0.05C for 60days	0.2C to 1.0V	
5	+70℃+/-2℃	0.05C for 60days	0.2C to 1.0V	No requirement
6		0.05C for 60days	0.2C to 1.0V	
7		0.05C for 48h	0.2C to 1.0V	No requirement
8	+40℃+/-2℃	0.05C for 24h	0.2C to 1.0V	2h, 30min
9		0.05C for 24h	0.2C to 1.0V	2h, 30min